ADAPT: Mitigating Idling Errors in Qubits via Adaptive Dynamical Decoupling

Poulami Das* Georgia Institute of Technology Atlanta, USA

Siddharth Dangwal Indian Institute of Technology Delhi New Delhi, India Swamit Tannu* University of Wisconsin Madison, USA

Moinuddin Qureshi Georgia Institute of Technology Atlanta, USA

ABSTRACT

The fidelity of applications on near-term quantum computers is limited by hardware errors. In addition to errors that occur during gate and measurement operations, a qubit is susceptible to *idling errors*, which occur when the qubit is idle and not actively undergoing any operations. To mitigate idling errors, prior works in the quantum devices community have proposed *Dynamical Decoupling (DD)*, that reduces stray noise on idle qubits by continuously executing a specific sequence of single-qubit operations that effectively behave as an identity gate. Unfortunately, existing DD protocols have been primarily studied for individual qubits and their efficacy at the application-level is not yet fully understood.

Our experiments show that naively enabling DD for every idle qubit does not necessarily improve fidelity. While DD reduces the idling error-rates for some qubits, it increases the overall error-rate for others due to the additional operations of the DD protocol. Furthermore, idling errors are program-specific and the set of qubits that benefit from DD changes with each program. To enable robust use of DD, we propose Adaptive Dynamical Decoupling (ADAPT), a software framework that estimates the efficacy of DD for each qubit combination and judiciously applies DD only to the subset of qubits that provide the most benefit. ADAPT employs a Decoy Circuit, which is structurally similar to the original program but with a known solution, to identify the DD sequence that maximizes the fidelity. To avoid the exponential search of all possible DD combinations, ADAPT employs a localized algorithm that has linear complexity in the number of qubits. Our experiments on IBM quantum machines (with 16-27 qubits) show that ADAPT improves the application fidelity by 1.86x on average and up-to 5.73x compared to no DD and by 1.2x compared to DD on all qubits.

CCS CONCEPTS

• Computer systems organization \rightarrow Quantum computing.

Permission to make digital or hard copies of all or part of this work for personal or classroom use is granted without fee provided that copies are not made or distributed for profit or commercial advantage and that copies bear this notice and the full citation on the first page. Copyrights for components of this work owned by others than ACM must be honored. Abstracting with credit is permitted. To copy otherwise, or republish, to post on servers or to redistribute to lists, requires prior specific permission and/or a fee. Request permissions from permissions@acm.org.

MICRO '21, October 18-22, 2021, Virtual Event, Greece

© 2021 Association for Computing Machinery. ACM ISBN 978-1-4503-8557-2/21/10...\$15.00 https://doi.org/10.1145/3466752.3480059

KEYWORDS

Quantum computing, Idling errors, Dynamical decoupling, NISQ

ACM Reference Format:

Poulami Das, Swamit Tannu, Siddharth Dangwal, and Moinuddin Qureshi. 2021. ADAPT: Mitigating Idling Errors in Qubits via Adaptive Dynamical Decoupling. In MICRO'21: 54th Annual IEEE/ACM International Symposium on Microarchitecture (MICRO '21), October 18–22, 2021, Virtual Event, Greece. ACM, New York, NY, USA, 13 pages. https://doi.org/10.1145/3466752.3480059

1 INTRODUCTION

Quantum systems available today with fifty-plus qubits can already outperform the most advanced supercomputer for certain tasks [49]. In the near-term, we expect quantum computers with few hundreds of qubits to solve certain domain-specific applications [10, 12, 13, 25, 33]. Unfortunately, the fidelity of applications executed on these *Noisy Intermediate Scale Quantum (NISQ)* [39] computers is limited by the high error-rates of the physical qubit devices. The probability of encountering an error on NISQ computers increases with the size of the program. Therefore, developing software solutions that can reduce the impact of hardware errors and improve the fidelity of NISQ applications is an active area of research.

A qubit can encounter errors while performing gate or measurement operations. Additionally, a qubit can also accumulate errors while it is idle and not performing any operations. These errors, referred to as *idling errors*, are observed on both superconducting [7, 18] and ion-trap hardware [38]. Under certain circumstances, the idling error-rate of a qubit can exceed the error-rate from gate operations. Furthermore, idling errors can increase significantly in the presence of other active qubits in the vicinity, as the idle qubit accumulates phase noise due to crosstalk generated by the on-going gate operations. Our experiments on IBMQ hardware show that an idle qubit is almost 10x more vulnerable to errors when two-qubit gate operations are scheduled adjacent to it. Thus, idling errors can significantly degrade the fidelity of quantum programs and we focus on mitigating these errors in this paper.

The characteristics of quantum programs and NISQ hardware cause a large number of program qubits to remain idle during the execution. There are three key reasons for qubits to remain idle: (1) limited parallelism, (2) high latency of two-qubit gates, and (3) additional data movement due to SWAP operations. Quantum programs have limited operational parallelism as complex multiqubit operations are translated into a highly serial sequence of two-qubit CNOT gates. Similarly, there exists significant non-uniformity

^{*}Both authors contributed equally to this research. The corresponding authors can be be reached at poulami@gatech.edu and stannu@wisc.edu.

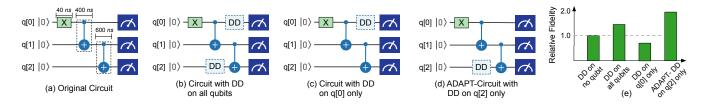


Figure 1: (a) Baseline circuit – qubits q[0] and q[2] have significant idle time, whereas q[1] remains busy (b) Applying DD on all idle qubits (c) Applying DD on qubit q[0] (d) Applying DD on qubit q[2] (e) Reliability of DD sequences compared to no DD (Note: Figure is for illustration purposes only).

in the latency of different operations on NISQ computers. For example, the latency of a CNOT gate on IBMQ hardware (≈ 400 ns) is almost an order of magnitude higher than the latency of a single qubit gate. Also, CNOT gates on the same hardware incur different latencies. For example, while the latency of a CNOT gate is 440 ns on average, it can be as high as 860 ns on IBMQ-Toronto. Therefore, even if a program can orchestrate parallel operations on different qubits, some with single-qubit operations and others with two-qubit operations, the qubits with single-qubit operations finish execution earlier than the qubits with two-qubit operations and remain idle. Similarly, parallel two-qubit gates with variable latencies finish execution at different times. Finally, architectural constraints can also cause idle times in programs as current machines do not have all-to-all connectivity. When two unconnected qubits need to perform a two-qubit operation, the compiler inserts SWAP instructions (typically performed as a sequence of 3 CNOT instructions) to perform data movement, which causes serialization and large idle periods due to the long latency of these operations.

By keeping the idle qubits busy with a specific sequence of gates, their susceptibility to spurious noise can be reduced. *Dynamical Decoupling (DD)* [6, 19, 20] is a well-known technique from the quantum devices community that uses this insight to mitigate idling errors. DD is implemented by the repeated execution of a sequence of single-qubit operations that return the qubit to its original state. Thus, DD operations do not change the overall state of the qubits as they collectively behave as an identity gate that suppresses noise. DD is widely used in device-level characterization experiments to remove systematic noise [6]. More recently, DD has been adopted in quantum volume [18] and quantum error correction circuits [7].

So far, the use of DD has mainly been limited to single qubit experiments or specific circuits [7, 18]. Most importantly, at the application-level, prior studies have relied on enabling DD for all idle qubits. However, our experiments on IBMQ systems show that such indiscriminate application of DD often results in sub-optimal improvements in fidelity because while DD can reduce idling errors, it can still increase the effective error-rate of a qubit if the errors introduced due to the extra operations outweighs the benefits.

Moreover, the effectiveness of DD depends on the structure of the program, qubit state, and device characteristics. We explain this dependency with an example. Figure 1(a) shows a quantum program with 3-qubits. Note the difference in instruction latencies (40ns for H versus 400ns and 600ns for the CNOTs) and that qubits q[0] and q[2] remain idle for significant periods of time. Figure 1(b-d) shows the three options for applying DD – to all idle qubits, only q[0], and only q[2], respectively. Figure 1(e) compares the reliability

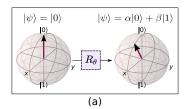
of the baseline with the three options for DD. While applying DD for all idle qubits provides some reliability benefits, the highest improvement comes when DD is applied to only a subset of the qubits (only q[2] in this example). Thus, to mitigate idling errors at the application-level, DD must be applied robustly and judiciously for the most optimal performance. To that end, this paper proposes *Adaptive Dynamical Decoupling (ADAPT)*, a software framework to reliably use DD for NISQ applications by identifying the subset of qubits that are most likely to benefit from DD.

ADAPT employs a trial-and-error method to search for the subset of qubits that maximizes the application fidelity. However, the output of the program must be known a-priori for this search to be effective, which is not possible. We observe that the effectiveness of DD depends on the program structure and two programs with similar structures tend to have similar fidelity when executed on identical physical qubits. ADAPT leverages this insight and searches for the optimal DD sequence using a Decoy Circuit that is structurally similar to the given program but built using Clifford operations (and only a handful of non-Clifford instructions). Clifford gates (CNOT, H, X, Z, S) can be efficiently simulated on conventional computers [21] and therefore, the noise-free output of the decoy circuit can be estimated. The decoy circuit shows a similar trend in idling errors as the input circuit because it uses identical CNOT operations as the input circuit. ADAPT performs the trial-and-error search on the decoy circuit by inserting different DD sequences on the subset of the qubits and selecting the pattern that maximizes the likelihood of getting the correct answer on the decoy circuit. While the number of possible DD combinations increases exponentially with the number of qubits, ADAPT employs a divide-and-conquer approach where only 4 qubits are evaluated exhaustively at any time, keeping the search tractable. This results in a linear complexity in the number of qubits.

We evaluate the effectiveness of ADAPT using IBMQ systems, ranging from 16 to 27 qubits, and two different DD protocols. Our evaluations show that ADAPT is robust and improves fidelity for both types of DD sequences, making it generalizable to other systems and DD protocols. ADAPT improves the fidelity of key NISQ benchmarks on average by 1.86x and by up-to 5.73x compared to the baseline without DD, and by 1.2x compared to applying DD to all qubits. The software for ADAPT is available at this link.

Overall, this paper makes the following contributions:

(1) To the best of our knowledge, this is the first paper to evaluate DD at an application level. We show that while DD is beneficial in general, applying DD indiscriminately to all the idle qubits does not provide the highest fidelity.



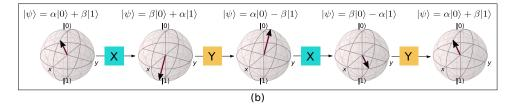


Figure 2: (a) Qubit-rotation operation on a single qubit (b) Dynamical Decoupling (DD) using XYXY (XY4) sequence.

- (2) We propose ADAPT, a software framework that applies DD judiciously by estimating the subset of qubits that are likely to provide the highest reliability with DD.
- (3) We present a Clifford-based decoy circuit approach and an efficient search algorithm to practically implement ADAPT.

2 BACKGROUND

2.1 Quantum Bits and Gates

The state of a qubit is denoted as a superposition of its basis states $|0\rangle$ and $|1\rangle$, i.e., $|\psi\rangle = \alpha |0\rangle + \beta |1\rangle$. It can be represented as a point on the Bloch sphere, as shown in the Figure 2(a). When a qubit with state $|\psi\rangle$ is measured, it produces "0" with a probability of α^2 and "1" with probability β^2 . A single qubit gate rotates the qubit state from one point on the sphere to another, as shown in Figure 2(a).

2.2 NISQ Hardware Errors

For a qubit in superposition, even a tiny change in its energy can produce a valid but *erroneous* state. The likelihood of undesirable changes in the state of a qubit is defined as the qubit error rate. Qubit errors can broadly be classified into:

Active Errors: These errors occur when the qubit is performing gate or measurement operations. The error rate is about 0.1% for single-qubit operations, 1%-2% for two-qubit operations, and 4% for measurement operations on current quantum systems from IBM.

Idling Errors: These errors occur when a qubit is idle and not performing any operations. For example, coherence errors can cause qubits to naturally decay to the lowest energy state ($|0\rangle$) within a short time ($10-100~\mu$ seconds). Moreover, qubits can lose their phase information due to their interactions with the environment (dephasing). Similarly, undesirable crosstalk can cause operations on other active qubits to affect the state of neighboring (spectator) idle qubits. Idling errors can also be caused by environmental noise.

2.3 NISQ Model for Quantum Computing

Hardware errors can cause a quantum program to produce an incorrect answer. Unfortunately, in the near term, quantum computers will not have enough resources to perform error correction (which can incur 20x-100x overhead). However, some quantum algorithms can tolerate limited hardware errors at the algorithmic level and can be used to solve practical problems using the *Noisy Intermediate-Scale Quantum (NISQ)* model, wherein the program is run thousands of times to identify the correct answer. NISQ systems can solve problems that are beyond the reach of existing computers [4, 40]. However, the ability to infer the correct answer on NISQ machines depend on the error-rates and program length.

Recent works have proposed software solutions to reduce the length of programs [23, 41, 52, 54] and use error characteristics to improve program fidelity [27, 30, 47]. Although useful in mitigating measurement, gate errors, and CNOT-CNOT crosstalk errors [30], these schemes do not focus on idling errors. In this paper, we focus on software policies to mitigate idling errors at application-level.

2.4 Idling Errors in NISQ Applications

There are three key reasons for qubits to remain idle during program execution: (1) limited parallelism, as quantum programs get decomposed into a sequence of instructions with data dependency (2) high latency of two-qubit gates compared to single-qubit gates, and (3) additional data movement operations. For example, let us take a 4-qubit Bernstein-Vazirani (BV) circuit shown in Figure 3(a). Due to low parallelism, the CNOT gates in this circuit must be scheduled serially. Consequently, qubit Q0 remains idle when CNOTs (B) and (C) are executed. Although existing compilers minimize idle times by scheduling instructions as late as possible [9, 30], this is not feasible for all qubits as the computation must make forward progress. For example, late initialization causes Q2 to not experience any idle time but cannot optimize Q1 from remaining idle during the execution of CNOT (C). The long latency of the CNOT gates exacerbates the idle times. Even if a program can orchestrate parallel operations on different qubits, qubits with single-qubit gates (10x faster) finish execution earlier than qubits with twoqubit gates and remain idle. Furthermore, CNOT gates on the same hardware incur different latencies. For example, the worst-case CNOT gate latency on IBMQ-Toronto is 1.95x the average latency. Consequently, parallel CNOT gates with variable latencies finish at different times. Finally, NISQ compilers insert SWAP instructions to overcome limited device connectivity causing serialization and long idle periods. For example, Figure 3(b) shows that the idle time of qubit Q0 for different BV circuits is about an order of magnitude higher on IBMQ-Toronto compared to a machine with similar error rates but all-to-all connectivity.

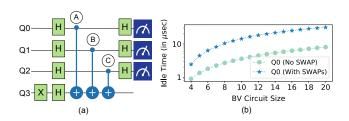


Figure 3: (a) 4-qubit Bernstein-Vazirani (BV) circuit (b) Impact of SWAPs on the idle time of Q0 when BV circuits with increasing sizes are executed on IBMQ-Toronto.

Table 1: Idling Times for Programs on IBMQ-Rome

Workload	Program	Idle Fraction (%)					Fidelity		
Name	Latency	Q_0	Q_1	Q_2	Q_3	Q_4	No DD	DD on all	
QFT-5	13.1 μS	92	38	17	33	63	0.18	0.41	
QAOA-5	2.50 μS	82	37	35	63	79	0.64	0.80	
Adder	9.90 μS	41	42	9	42	75	0.40	0.37	

Table 1 shows the program latency and the percentage of time for which each qubit in three different five-qubit programs remains idle on IBMQ-Rome. Note that across these workloads, qubits remain idle on an average more than 50% of the time, and as much as 92%.

2.5 Dynamical Decoupling for Idling Errors

To minimize the impact of idling errors, experimentalists have proposed *Dynamical Decoupling (DD)* [6, 19, 20]. As shown in Figure 2(b), DD keeps an idle qubit active by continuously rotating its state using single-qubit operations which suppresses the coupling between environmental noise and the qubit. DD is implemented by repeated execution of a sequence of single-qubit operations that returns the qubit to its original state (for example, a sequence of XYXY operations, as shown in Figure 2(b)). Thus, DD operations do not change the qubit's overall state as they collectively behave as an identity gate that suppresses the noise. DD is widely used in qubit characterization and has been shown to be effective on IBM [18], Rigetti [38], and Google quantum hardware [7].

2.6 The Drawback of Dynamical Decoupling

While DD can reduce idling errors, the extra operations introduced by it can cause gate errors. If the error-rate of these extra operations exceed the reduction in idling errors, then employing DD can reduce fidelity. Thus far, DD has been primarily limited to device-level studies for characterizing single qubits and its efficacy in reducing idling errors at the application-level is not yet fully understood.

Table 1 shows the application fidelity for the two cases (a) when the program does not employ DD and (b) when all qubits employ DD during the idle periods. We observe that applying DD on all the qubits can improve fidelity. However, our characterization studies show that even when DD improves application fidelity, we may obtain even higher fidelity by applying DD to only a select subset of qubits. While DD has been an effective at the single qubit level, it is unclear how to apply robustly DD at the application level.

2.7 Goal: Software for Robust Use of DD

The goal of this paper is to develop a software framework that can enable robust use of DD at the application level. As idling errors are program specific, the subset of qubits that benefit from DD are unique to each program. Therefore, our framework must identify, for each program, the sequence of DD activations by taking the program structure into account. To this end, we propose *Adaptive Dynamical Decoupling (ADAPT)*, which tries to learn the subset of qubits that must use DD to obtain the highest fidelity for a given program. Before we describe our solution, we present some characterization data and explain the challenges in applying DD at the application level to motivate the use of DD and our solution.

3 CHARACTERIZING THE EFFECTIVENESS OF DYNAMICAL DECOUPLING

3.1 Mitigating Idling Errors using DD

We quantify idling errors and the impact of DD in mitigating these errors using the characterization circuits shown in Figure 4(a) and (b). In the first circuit, shown in Figure 4(a), we initialize the qubit q[0] in an arbitrary state by rotating along the Y-axis, using an $R_{\nu}(\theta)$ gate, and allow it to evolve freely over the idle period. This is achieved on IBMQ systems by inserting Delay or Identity gates. In the end, we bring the qubit back to state $|0\rangle$ by performing an inverse rotation, $R_u^{-1}(\theta)$, and measure it. To understand if the errors are more than just natural decoherence, we perform a similar experiment. However, now we use XY pulses, typically used for DD, throughout the idle period, as shown in Figure 4(b). Consequently, qubit q[0] does not remain idle in this circuit. We prepare multiple initial states by choosing different values of θ and study the circuits for 1.2 μ s (typical latency of 3 CNOTs). Figure 4(c) shows the fidelity of this circuit for a qubit on IBMQ-London. We observe that the fidelity of qubit q[0] improves significantly when DD is applied.

3.2 Effectiveness of DD under Crosstalk

In quantum programs, a qubit typically remains idle when other qubits are actively performing gate operations. Prior studies show that on-going two-qubit CNOT operations generate crosstalk that can significantly lower the fidelity of concurrent CNOT operations [17, 30]. To study the impact of crosstalk from concurrent CNOT operations on idling errors, we characterize the fidelity of an idle qubit by executing the circuits shown in Figure 4(d-e). In the first circuit, qubit q[0] evolves freely in the presence of CNOT operations on neighboring qubits, whereas in the second circuit, the qubit q[0] evolves in the presence of the XY DD gate sequence. Running these circuits on IBMQ-London for five different quantum states of qubit q[0] and an idle time period of 2.4 μ s, we observe that the fidelity of the idle qubit q[0] drops up-to 34% in the presence of concurrent CNOT operations, as shown in Figure 4(f). Thus, idling errors get amplified significantly in the presence of crosstalk, making quantum programs extremely vulnerable to these errors. We also observe DD to be effective even in the presence of crosstalk from on-going operations, as the fidelity improves from 34% to 75%.

We also characterize idling errors on 16-qubit IBMQ-Guadalupe. We map the idle qubit q[0] to every physical qubit. Further, for each idle qubit, the active qubits -q[1] and q[2], are mapped to any of the remaining fifteen qubits that are physically connected. On IBMQ-Guadalupe, there are 224 such possible combinations and for each qubit-link combination, we run the two circuits (without and with DD) for five different theta values (initialized using θ in $[0, \pi]$). We also increase the idle time to 8 μ s to understand idling errors and the effectiveness of DD in the context of large programs. Note that 8 μ s is reasonable, as even a small program with 6-8 qubits and 20 serial CNOTs can experience such large idle periods. Figure 4(g-h) shows the distribution of the fidelity of these 2240 (= $224 \times 5 \times 2$) circuits, without and with DD respectively. We observe that the fidelity of the idle qubit drops to 84.5% on an average and up-to 13.6% in the worst-case, when it evolves freely. However, with DD, the average fidelity improves to 91.3% and 57.7% in the worst-case.

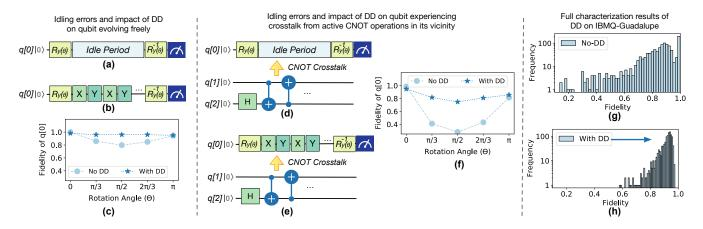


Figure 4: Circuit to evolve qubit q[0] (a) freely (b) with DD. (c) Fidelity of q[0] with free evolution and with DD. Circuit to evolve q[0] (d) freely (e) with DD in presence of crosstalk from on-going CNOT operations. (f) Fidelity of q[0] in the presence of crosstalk, with and without DD. Distribution of fidelity of the idle qubit (g) without and (h) with DD when circuits (d-e) are executed on every qubit-link combination on IBMQ-Guadalupe.

3.3 Factors Influencing Idling Errors and DD

To understand factors influencing idling errors and the effectiveness of DD, we repeat the characterization experiments discussed in Section 3.2 on other IBMQ systems across multiple calibration cycles. For example, on 27-qubit IBMQ-Toronto, there are 700 qubit-link combinations and we characterize each of them using a total of 7000 circuits. We make the following key observations:

While DD generally improves the fidelity of the idle qubit q[0], there are many instances where DD worsens the fidelity. For example, Figure 5 shows the histogram of the relative fidelity of qubit q[0] in the presence of DD. While DD improves the fidelity up-to 3.95x in the best case, it lowers the fidelity to 0.21x in the worst-case.

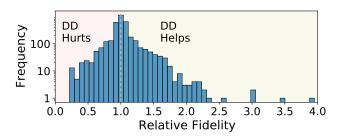


Figure 5: Distribution of Relative Fidelity of q[0] in presence of DD for 700 qubit-link combinations on IBMQ Toronto.

Applying DD pulses to every qubit during each idle time window can adversely impact the fidelity of a program.

Idling errors depend on the state of qubits and concurrent CNOTs. Further, the effectiveness of DD change across calibration cycles. For example, Figure 6 shows the relative fidelity of Qubit-12 when CNOT operations are performed on the Link:17-18 for two different calibration cycles. In the first cycle, DD improves the fidelity up-to 1.27x, whereas DD degrades the fidelity up-to 0.35x in the

second cycle. Our experiments also show that idling errors exist between qubit-link pairs that may not be present in the same on-chip neighborhood, making localized characterization approaches [30] inadequate. We make similar observations using other (a) systems such as IBMQ-Paris and IBMQ-Casablanca and (b) DD pulses [18].

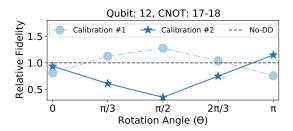


Figure 6: Relative Fidelity of Qubit-12 in the presence of CNOTs on Link:17-18 for different calibration cycles.

It is impractical to estimate the effectiveness of DD for all possible quantum states with respect to each qubit-link combination in large systems every calibration cycle.

The characterization complexity increases further when simultaneous CNOT operations are considered on multiple links. Our experiments show that although CNOT operations on multiple links can result in higher idling errors in general, such additive effect does not exist always. For some of the cases, one of the active links dictates the overall idling error. In rare situations, multiple CNOTs can reduce idling errors.

To summarize, our evaluations using IBMQ systems show complex trends in idling errors and effectiveness of DD. We confirm that (1) on-going CNOTs increase idling errors, (2) the idling errorrate and effectiveness of DD depends on the CNOT patterns and combination of the idle and active qubits, and (3) the idle duration.

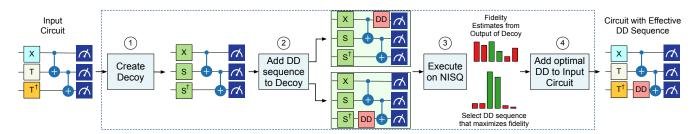


Figure 7: Overview of ADAPT with key building blocks

3.4 Impact of DD on Application Fidelity

The most straightforward method to enable dynamical decoupling at the application level is to insert DD pulses wherever feasible. To implement this design, we can identify all program regions where each qubit is idle and insert DD sequences. However, naively inserting DD sequences for all qubits may not always be beneficial, as we have already observed from the characterization experiments. To demonstrate this effect at the application-level, we execute two 6-qubit benchmarks, *Quantum Fourier Transform (QFT)* and *Bernstein Vazirani (BV)*, on 27-qubit IBMQ-Toronto, with DD applied on all 64 (2⁶) possible qubit combinations.

Figure 8 shows the fidelity (likelihood of getting correct answer) for all 64 DD combinations, with 0 (000000) being the baseline when no DD is applied, and 63 (111111) being the case when DD is applied on all six qubits. We observe that both benchmarks show significant variation in fidelity for different DD sequences. For QFT, enabling DD for all qubits increases the fidelity by 2.6x, however, the fidelity can be improved up-to 6.6x by choosing sequence "010100". For BV, applying DD on all qubits degrades fidelity to 0.88x, and we may deem DD to be counter-effective for this benchmark. However, using the DD sequence "010100" can improve the fidelity by 1.1x compared to no-DD and up-to 1.26x compared to DD-for-all. Note that the best DD sequence depends on the workload characteristics and the physical qubits used to run the program.

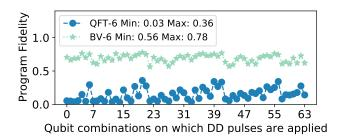


Figure 8: Fidelity of QFT and BV benchmarks with all possible DD sequences on IBMQ-Toronto. The sequence 0 (000000) denotes DD on none of the qubits and sequence 63 (111111) denotes DD on all qubits.

Applying DD on all qubits can reduce program fidelity. To effectively mitigate idling errors, DD should be applied judiciously only to the qubits that benefit from DD in a quantum circuit.

4 ADAPTIVE DYNAMICAL DECOUPLING

To enable the robust use of DD at the application level, we propose *Adaptive Dynamical Decoupling (ADAPT)*. ADAPT identifies the combination of DD sequences that suppress idling errors and maximizes the application fidelity. ADAPT is implemented as a compiler pass that can be easily integrated with existing and future quantum compiler tool flows. In this section, we provide an overview of ADAPT, discuss the design issues in estimating the optimal DD sequence, propose scalable search algorithms for the same.

4.1 Overview of ADAPT

ADAPT identifies all idle qubit slots in a quantum circuit and applies DD gate sequences during these idle periods. However, the most optimal subset of qubits on which DD must be applied is neither known a-priori to program execution nor practically feasible to obtain through extensive device characterization. To overcome this challenge, ADAPT relies on a *Decoy Circuit* which is structurally similar to the input program, but with a known solution. Furthermore, to limit the complexity of the search for the optimal DD sequence, ADAPT employs a localized algorithm. Figure 7 shows an overview of ADAPT which accepts a quantum circuit as the input and outputs the circuit with the most optimal DD sequence. We discuss the specific design details of ADAPT next.

4.2 Clifford Decoy Circuits (CDC)

If the outcome of a quantum circuit is known, we can apply DD on different subsets of qubits and assess their effectiveness in improving fidelity. Unfortunately, practical applications are hard to simulate using conventional computers, and their correct outcome is unknown. To overcome this challenge in estimating the optimal DD sequence, we leverage the following insights.

Insight #1: Not all quantum circuits are hard to simulate and circuits comprising of Clifford gates only can be simulated efficiently on conventional computers [1, 21].

Insight #2: Our characterization experiments show that crosstalk from CNOT operations is a dominant source of idling errors. Thus, two circuits with similar CNOT structures encounter similar idling errors.

ADAPT uses these two insights ① to generate an efficient *Clifford Decoy Circuit (CDC)* that preserves the structure of the input program. ② Next, ADAPT applies different DD combinations to this decoy circuit and ③ selects the DD sequence that maximizes the fidelity of the decoy circuit. ④ Finally, ADAPT applies this optimal DD sequence to the input circuit and executes it.

4.2.1 Design of Clifford Decoy Circuits (CDC).

ADAPT relies on Clifford Decoy Circuits generated using gates from the Clifford group – *CNOT*, *X*, *Y*, *Z*, *H*, *S*. To create the CDC of a circuit, ADAPT replaces the non-Clifford gates of the circuit using the closest Clifford gates. To measure the closeness of a non-Clifford gate in the program with a Clifford gate, we use an operator normal distance measure used in the literature for approximating one unitary with another.

$$||U - V||_{\infty} := \max_{|\psi\rangle \neq 0} \frac{||(U - V)|\psi\rangle||_{2}}{|||\psi\rangle||_{2}}$$
 (1)

For example, by using operator norm, the U1 gate is either replaced by Z or S gates, whereas U2 and U3 gates are replaced by the closest Clifford gates depending on the Euler angles associated with the gates. As CNOT is a Clifford gate, the structure and usage of these gates are identical between the CDC and the input program and therefore, the CDC encounters similar crosstalk from CNOT operations. This also ensures that the qubits in the CDC experience similar idle times as the original circuit.

4.2.2 Effectiveness of Clifford Decoy Circuits.

To test the effectiveness of decoy circuits, we compare the fidelity of a 4-qubit quantum ADDER benchmark and its corresponding CDC for all possible DD sequence combinations. For example, this five qubit program has 16 (2⁴) possible DD sequence combinations where the combination "0 (0000)" indicates that DD is not applied on any of the qubits, whereas the combination "15 (1111)" indicates that DD is applied to all of the qubits. We also compute the Spearman's Correlation Coefficient to quantify the agreement between the input program and the CDC. Figure 9 shows the trend in program fidelity for the actual circuit and the CDC and we observe that the program fidelity is strongly correlated to the fidelity of the CDC (Spearman's Correlation Coefficient = 0.78)

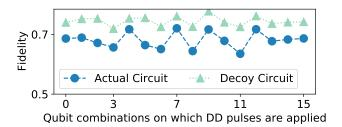


Figure 9: Correlation between the Fidelity of a 4-qubit Adder circuit on IBMQ-Guadalupe and corresponding Clifford decoy circuit. We observe strong correlation.

4.2.3 Overcoming the Limitations of CDCs: Seeded Decoy Circuits. ADAPT generates sub-optimal DD sequences when there is a mismatch between the fidelity trend of the input program and its CDC. Our experiments show that a CDC with high variance in the output distribution can be insensitive to changes in idling errors and relying on them may result in sub-optimal DD sequences. For example, if a CDC produces a uniform distribution, executing this CDC with different DD sequences does not significantly change the output distribution in the presence of idling errors.

To tackle this problem, we propose the use of *Seeded Clifford Decoy Circuits (SDC)* that generate output distributions with low entropy, thus making them sensitive to idling errors. While simply removing all the single qubit gates from an input program and preserving the CNOT structure only, as shown in Figure 10, can generate a decoy circuit, it does not truly mirror the fidelity trends of the input circuit because it does not capture the phase errors. To ensure that the output entropy is reduced while still being representative of the input circuit, SDCs use a very limited number of non-Clifford gates. SDCs apply an initial layer of non-Clifford gates on few qubits and replace the remaining non-Clifford gates with Clifford gates. For example, unlike the CDC shown in Figure 10(c) that uses all Clifford gates, the SDC shown in Figure 10(d) uses non-Clifford gates in the first layer of the circuit and Clifford gates in the later circuit layers.

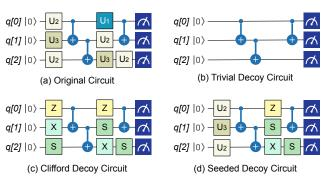


Figure 10: (a) Example quantum circuit. Decoy circuit construction using (b) Clifford gates (c) only CNOT (d) Mostly Clifford and few non-Clifford gates.

Our experiments show that SDCs can produce a rich state evolution while generating low entropy outputs. Although, the simulation cost of SDC is slightly higher than CDC, it is still not as expensive as running a full quantum simulation, which requires exponential resources. Moreover, SDCs produce low entropy outputs and thus, further optimizations to reduce the sampling cost can be deployed as well. For the purpose of simulations, we use Qiskit Extended Stabilizer Simulator (based on [5]). Table 2 shows the effectiveness of SDCs in improving the correlation between the decoy and original circuits and the time required to simulate the SDCs for 64,000 shots. To test the scalability, we simulate a 100-qubit QAOA SDC, which requires 330 seconds for 100,000 shots. Note that CDCs or SDCs require simulation only once because applying different DD sequences does not alter the output on a simulator.

Table 2: Correlation between Decoy and Input Circuits (higher is better)

Benchmark	Adder	QFT-6	QAOA-8	QAOA-10	
Platform	IBMQ-Rome	IBMQ-Paris	IBMQ-Paris	IBMQ-Paris	
CDC-Correlation	0.76	0.53	0.22	-0.012	
SDC-Correlation	0.81	0.68	0.74	0.62	
SDC-SimTime	1.2 Sec	5.4 Sec	12.8 Sec	22.2 Sec	

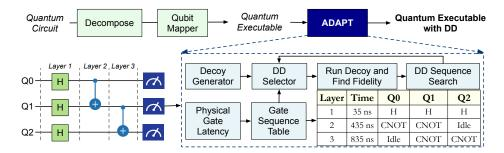


Figure 11: Overall Workflow of ADAPT

4.3 Managing Search Complexity

The state-space for all possible DD sequences scales exponentially with the problem size. For a program with N qubits, there are 2^N possible combinations of qubits on which DD pulses can be applied when the qubits are idle. The combination " $000..0_N$ " represents DD applied on none of the qubits, whereas the combination "111..1 $_N$ " represents DD applied on all the qubits, whenever the qubit is idle. Unfortunately, we cannot search this design space exhaustively for large programs even with CDCs. Instead, we perform localized search, whereby we first try to find the best subset of qubits in a neighborhood of 4-qubits (searching for all 16 combinations) before moving to the next neighborhood of 4-qubits. Therefore, for a circuit with N qubits, we use at most $4 \times N$ decoy circuits to estimate the best DD sequence for the input circuit. Thus, the search complexity increases linearly with the number of qubits. To accommodate the limitations of decoy circuits and obtain a more optimal DD sequence, we take a conservative estimate from the top two predicted sequences from ADAPT. For example, if the two best predictions are "1001" and "1011", the chosen sequence is "1011".

4.4 Design Implementation

Figure 11 shows the workflow of ADAPT and how it fits into the existing NISQ execution model.

4.4.1 Integration in the Compiler Tool-Flow.

ADAPT is applied at the end of existing compiler passes, after a program has been compiled into the machine-specific instructions of a given hardware. Typically, quantum compilers decompose a program into two-qubit CNOT and single qubit gates in the first pass and then map the program qubits on the physical devices. During both these compiler passes, redundant gates are eliminated. Moreover, the mapping pass schedules the gates to maximize the operational concurrency and minimize the number of SWAPs [23]. Additionally, the mapping pass also accounts for the error-rates of the qubits and gates during qubit mapping and instruction scheduling [27, 47]. ADAPT is orthogonal to these existing optimizations, and it is applied after all the compiler passes. Therefore, it can be seamlessly integrated with any existing NISQ compiler.

4.4.2 Finding Idle Qubits.

To find idle qubits in a program, we translate the executable obtained from the compiler into an intermediate representation termed as the *Gate Sequence Table (GST)*, as shown in Figure 11. The GST

slices the compiled circuit into layers and captures the data dependencies between the qubits in time. Note that the typical circuit representation used by the decomposition and mapping passes do not capture the idle cycles as gate latencies are not embedded in circuit representations. Whereas, GST uses timestamps generated by using physical gate latencies available from the machine calibration data to indicate start and end times of each gate. By querying the GST, we can identify the exact idle period for any qubit in a quantum program and insert the DD gate sequences.

4.4.3 Pulses for Implementing DD.

In theory, any sequence of instructions that are effectively identity gates can be used to implement DD. For example, we could simply use XX and YY pulses as the pairs result in identity operations. In this paper, we study two different DD protocols: the XY-4 sequence and the IBMQ-DD sequence as both have been shown to be effective for superconducting qubit devices in general [7, 38], and particularly on IBMQ systems [18, 38]. The XY-4 sequence, shown in Figure 12(a), is repeated execution of "X-Y-X-Y" gates, which takes about 210 ns on most IBMQ machines as per its most optimal decomposition shown in Figure 12(b). Note that since ADAPT adds DD sequences to the already compiled executable, it is necessary to add DD gates in the machine compliant instruction format. Each "X" and "SX" gate takes about 35 ns and the "RZ" gate is performed in software [26]. For this protocol, ADAPT inserts the DD gates for any idle windows with duration larger than 210 ns. Also, ADAPT continuously inserts XY-4 DD sequences for larger idle windows. For the IBMQ-DD sequence, ADAPT uses an approach similar to prior work [18] and inserts the decomposition of " $X(\pi)$ " and " $X(-\pi)$ " gates evenly during the idle period, as shown in Figure 12. We also use a 10 nanosecond free evaluation buffer after each X and Y gate, consistent with the prior study on IBM systems [38].

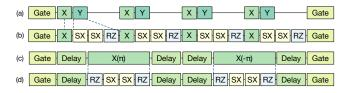


Figure 12: (a) XY-4 DD sequence, (b) decomposition of XY-4 sequence on IBMQ systems, (c) IBMQ-DD using $X(\pi)$ – $X(-\pi)$ gates, and (d) decomposition of IBMQ-DD sequence inserted in the idle window between two gates.

5 EXPERIMENTAL METHODOLOGY

In this section, we discuss the evaluation infrastructure used to the estimate the effectiveness of ADAPT.

5.1 Compiler

We use IBM's Qiskit tool-chain to compile the benchmarks [9]. We use the Qiskit transpiler with "noise adaptive" mapping [27, 45], "sabre routing" policy [23], and optimization level 3 flags. We ensure identical mapping and sequence of CNOT gate operations across all the policies evaluated for each benchmark. While we use this compiler tool-chain, ADAPT is independent of the compiler being used and therefore, any other compiler may be used as well. As ADAPT integrates with existing compilers as a post-compile step, we add the most optimal decomposition of the DD gates to obtain the final compiled quantum object. For the implementation of the DD pulses, we use both XY-4 and IBMQ-DD (XX) sequences because they have been previously studied for IBMQ systems and summarize the broad category of DD protocols available. Although beyond the scope of this paper, ADAPT can be implemented using other DD sequences and specialized gate pulses as well.

5.2 Quantum Hardware Platforms

For all our evaluations, we use three different quantum hardware from IBM. The details of each hardware and their average error trends are listed in Table 3. Also, we perform all our evaluations for each benchmark and a quantum hardware within the same calibration cycle to establish a fair comparison.

Table 3: Error Characteristics of IBMO Hardware

Machine Name	Num. of	Erro	T1	T2	
Machine Name	Qubits	CNOT	Measurement	(µs)	(µs)
IBMQ-Guadalupe	16	1.27	1.86	71.7	85.5
IBMQ-Paris	27	1.28	2.47	80.8	83.4
IBMQ-Toronto	27	1.52	4.42	105	114

5.3 Benchmarks

We use benchmarks of different sizes and structures to test the effectiveness of ADAPT. Table 4 summarizes the benchmarks used in this paper. The size and type of benchmarks are derived from prior works on software mitigation of hardware errors [22, 23, 27, 31, 44, 47]. Additionally, we run some of these benchmarks with different initial conditions. For example, QFT-7A and QFT-7B have identical structures, but compute the Fourier transform of two different quantum states. This tests the effectiveness of decoy circuits for the evolution of different quantum states.

5.4 Reliability Metrics

To quantify the program reliability, we compare the output obtained on a real machine with respect to an idealized (error-free) machine (results obtained on an error-free simulator). We quantify the program reliability by computing program Fidelity based on the distance between probability distributions. We use *Total*

Table 4: Quantum Benchmark Characteristics

Benchmark	Benchmark	Num	Total	Circ	Avg. Idle	
Description	Name	Qubits	Gates	Depth	Time (µs)	
D	BV-7	7	95	30	8.8	
Bernstein Vazirani	BV-8	8	132	55	15.2	
	QFT-6A	6	102	47	14.6	
	QFT-6B	6	228	148	27.9	
Fourier Transform	QFT-7A	7	360	202	50.0	
	QFT-7B	7	354	207	49.7	
	QAOA-8A	8	32	19	4.6	
Approx. Optimization	QAOA-8B	8	60	30	8.1	
Approx. Optimization	QAOA-10A	10	77	37	13.5	
	QAOA-10B	10	180	50	7.7	
Phase Estimation	QPEA-5	5	175	94	11.9	

Variation Distance (TVD) [51] to evaluate the fidelity by measuring the distance between ideal output probability (P) distribution and the real experiment's output (Q). A Fidelity of 1 means identical distributions, whereas 0 means completely different distributions. Therefore, a higher Fidelity is desirable.

$$TVD(P,Q) = \frac{1}{2} \sum ||P_i - Q_i||$$
 (2)

$$Fidelity = 1 - TVD(P, Q)$$
 (3)

Prior works have used similar metrics such as Success Probability [27, 31, 45]. We use distance-based metric as the output of the quantum program can be a probability distribution with multiple correct answers. Also, TVD closely matches prior metrics.

5.5 Number of Trials

We perform experiments with up-to 32,000 shots, depending on the program size, to obtain the output probability distributions. The largest benchmark in our study uses ten qubits (QAOA-10), so it can produce a maximum of $1024~(2^{10})$ unique solutions and therefore, the number of samples used in our study are sufficiently large for the workloads.

5.6 Competing Policies

For our evaluations, we use four competing policies which are described next:

- (1) No DD (Baseline): DD is not applied to any idle qubit.
- (2) All-DD: DD is applied on all the program qubits during any time period when they are idle.
- (3) ADAPT: The optimal DD sequence is obtained from a structured search using decoy circuits and applied.
- (4) Runtime Best: Evaluates the program with all possible DD sequences (2^N for an N-qubit program) and the sequence with highest fidelity at runtime is selected.

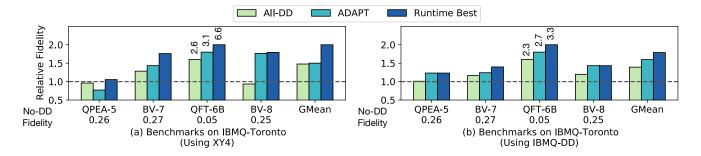


Figure 13: Relative Fidelity of different policies on 27-qubit IBMQ-Toronto using (a) XY4 and (b) IBMQ-DD sequences.

6 RESULTS

In this section, we provide the evaluation results for ADAPT across three different quantum computers: 27-qubit IBMQ-Paris, 27-qubit IBMQ-Toronto, and 16-qubit IBMQ-Guadalupe.

6.1 Results for IBMQ-Paris

Figure 14 shows the Fidelity of four benchmarks for the XY4 protocol compared to the baseline (without DD). The number below each benchmark label specifies the baseline fidelity. We observe that on an average DD improves Fidelity. Applying DD on all qubits improves the fidelity by 1.97x on average and up to 2.89x. However, ADAPT improves the application fidelity by 3.27x and by up-to 5.7x. We also observe that the effectiveness of DD increases with increasing program size, which is expected because larger programs have more operations and depth, leaving room for longer idle time windows in the program. We also observe that the most optimal sequence at run-time outperforms both ADAPT and All-DD. This is due to the limitations of the decoy circuits and the limited search space explored by ADAPT. Our default ADAPT design searches the best sequence in a neighborhood of up-to four qubits at a time. For example, for QAOA-10, ADAPT uses only 36 decoy circuits, unlike the entire 1024 possible decoy circuits space. Nonetheless, we observe that the fidelity improvement of ADAPT is close to the runtime best and higher than All-DD for these workloads.

We were unable to perform experiments using the IBMQ-DD protocol for IBMQ-Paris because of changes in the basis gates and subsequent retirement of the machine.

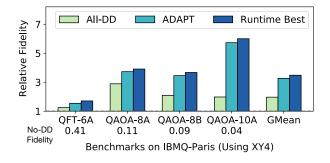


Figure 14: Relative fidelity of different policies on 27-qubit IBMQ-Paris using XY4 DD sequence.

6.2 Results for IBMQ-Toronto

Figure 13 shows the Fidelity of All-DD, ADAPT and the Runtime-Best policies for 27-qubit IBMQ-Toronto machine, relative to the baseline for two different DD protocols. The number below each benchmark label specifies the baseline fidelity of the application. The structure of the QFT circuit cause qubits remain idle for substantial time periods. For example, in QFT-6B, Qubit-0 is idle for 90% of the total time taken for the overall execution. Although a long sequence of DD gates adds a significant amount of single-qubit gate errors, it is still effective in improving the overall fidelity. Overall, ADAPT outperforms the baseline and improves the Fidelity by 1.52x and by up-to 3.1x for the XY4 protocol. Compared to All-DD, ADAPT improves the Fidelity on average by 1.3x and by up-to 1.89x. For the IBMQ-DD scheme, ADAPT improves the Fidelity by 1.47x and up-to 2.67x compared to the baseline. Thus, ADAPT is a generalized technique to identify qubits most vulnerable to idling errors at runtime and has applicability irrespective of the DD protocol.

6.3 Results for IBMQ-Guadalupe

Figure 15 shows the Fidelity of the three different DD policies for the 16-qubit IBMQ-Guadalupe machine, normalized to the No-DD baseline. Note that this is one of the most recently released IBMQ systems with significantly reduced gate latencies and error-rates and improved coherence times. So, to test the robustness of ADAPT, we run slightly larger workloads (in terms of number of qubits, twoqubit operations, and circuit depth) on this machine. Here too, the number below each benchmark label specifies the baseline fidelity of the application. We observe that in general applying DD on all idle qubits for such large programs slightly degrades the fidelity in specific cases (QFT-7A for example). Note that the dominant source of errors in these circuits are not idling errors but gate and measurement errors. However, we observe that ADAPT is more robust and generally outperforms the All-DD policy. For example, the fidelity of the QAOA-10B benchmark improves by 3.1x compared to the baseline (without DD) and 4.65x compared to applying all-DD. However, we observe that in all these cases, the most optimal DD sequence at runtime outperforms the All-DD policy.

Table 5 summarizes the minimum, average, and maximum Fidelity for the three different dynamical policies normalized to the baseline on three IBMQ machines ranging from 16 to 27 qubits. Overall, ADAPT improves application Fidelity by 1.7x on average and up-to 5.73x compared to No-DD.

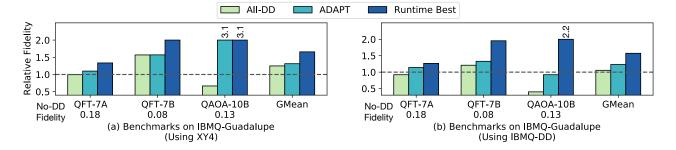


Figure 15: Relative Fidelity on 16-qubit IBMQ-Guadalupe using (a) XY4 and (b) IBMQ-DD sequences.

Table 5: Summary of Results

Machine	All-DD/ XY4			ADAPT/ XY-4			ADAPT/ IBMQ-DD		
Macmile	Min	GMean	Max	Min	GMean	Max	Min	GMean	Max
Paris	1.25	1.97	2.89	1.55	3.27	5.73	-	-	-
Toronto	0.58	1.17	2.61	0.68	1.23	3.06	0.99	1.42	2.67
Guadalupe	0.67	1.10	1.57	1.1	1.31	3.10	0.92	1.23	1.33

6.4 Impact of DD Pulse Type

We compare the effectiveness of the two protocols studied in this paper standalone using some additional characterization: the XY-4 sequence and the state-of-the-art XX sequence recently proven to be effective on IBMQ systems [18]. In the experiment, we prepare three different circuits for variable idle times (T), as shown in Figure 16. In the circuit, a quantum state is prepared by performing a single qubit rotation and the associated qubit is kept idle. Throughout the idle time, CNOT operations are repeatedly performed on a specific physical link of the device that is not connected to the qubit under study. Finally, the qubit under study is brought back to the ground state by performing the inverse rotation. In the first circuit, no DD pulses are inserted, whereas in the second circuit the XY4 DD pulses inserted throughout the idle period. The third circuit uses IBM's DD sequence in which $X(\pi)$ and $X(-\pi)$ are evenly placed by waiting for specific delay slots, as shown in Figure 16(c). The time period for each individual delay slot is computed from the difference of idle time and length of the two X rotations, as described in Equation (4). Note that we use the most optimal decomposition for both DD pulses to ensure a fair comparison.

Delay
$$(\frac{\tau}{4}) = \frac{\text{T-length of X}(\pi) - \text{length of X}(-\pi)}{4}$$
 (4)

We run these circuits for each qubit and physical link combination (total of 224 combinations possible) on 16-qubit IBMQ-Guadalupe and Figure 16(d) shows the average fidelity of each circuit as the idle time is increased. We observe that on an average XY4 sequence outperforms the IBMQ DD sequence with increasing idle time. Similar results are reported for the Google Sycamore hardware [3, 7] as well as other works [2]. This is because when idle periods are longer, there is still sufficient delay between the two X rotations during which errors can accumulate for the IBMQ-DD sequence. While such long idle periods may not be observed for

random circuits used in Quantum Volume experiments, they exist in many other practical quantum applications (QFT for example). For circuits with long idling periods, we observe that the IBMQ DD protocol often performs worse than applying XY4 continuously because the latter does not experience large delays between DD pulses. To account for this in our evaluations at the application-level, we use the IBMQ-DD sequence in a more conservative manner by inserting the DD gate sequence multiple times for large idle periods. This enables a fair assessment of the DD protocol.

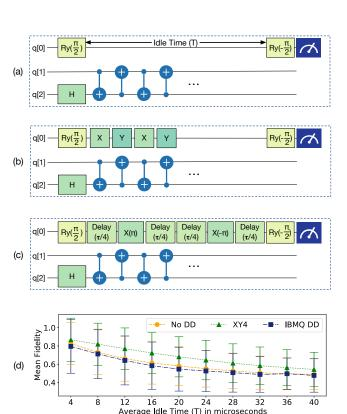


Figure 16: A characterization circuit (a) without any DD (b) with the XY4 DD sequence (c) IBMQ DD sequence. (d) Mean fidelity from individual DD sequences on 16-qubit IBMQ Guadalupe when the idle time is increased.

7 RELATED WORK

NISQ Compilers. With the increasing number of qubits and improving device quality on near-term quantum architectures, quantum software can play a vital role in improving the reliability of NISO applications [8, 24, 32]. To improve the application fidelity, existing quantum compilers focus on minimizing the number of gates [16, 23, 41, 54] by searching for the best possible qubit mappings and sequence of SWAP operations. Moreover, recent works on noise-aware compilation use the underlying error characteristics of the hardware to avoid specific physical qubits and links such that the impact of worst-case errors on the application fidelity is reduced [11, 15, 27-29, 31, 34-36, 44, 45]. Other works specifically target reducing certain types of errors such as crosstalk errors between ongoing CNOT operations, measurement errors [23, 30, 46]. However, to the best of our knowledge, no compiler optimization so far focuses only on mitigating idling errors at the application level. As programs grow in size, the vulnerability of programs to idling errors increase and our paper focuses on tackling these errors.

Dynamical Decoupling: This is a well-studied noise mitigation technique that applies to a variety of qubit technologies [6, 19, 20, 37, 42, 50]. DD is ubiquitously used in qubit benchmarking and other small-scale experiments. More recently, Tripathi et al. have discussed the presence of crosstalk due to inter-qubit couplings and the role of DD in suppressing these errors on superconducting qubits [48]. However, this study does not consider the crosstalk from CNOT operations which exists at the application level. Also, a generic theoretical framework for DD exists that can be used to integrate DD with fault-tolerant and noise mitigation protocols [37]. While effective for calibration and well-studied from a theoretical perspective, the trade-offs in using DD at the application-level are not fully studied.

Dynamical Decoupling for NISQ: Our work is inspired by the experimental demonstration of DD on IBM and Rigetti hardware in suppressing phase errors and improving coherence time (T2) using XY-4 and XX pulses [18, 38]. However, the use of DD to mitigate idling errors due to operational crosstalk, especially crosstalk generated by long latency CNOT gates, is not well explored. The recent study on IBMQ hardware only considers crosstalk from inter-qubit ZZ couplings [48].

Recently, IBM demonstrated a milestone achievement of reaching a quantum volume of 64 [18] and subsequently 128 for their superconducting machine, with DD as one of the components used in benchmarking the system. IBM used a custom DD protocol, wherein the compiler inserts DD pulses on all qubits wherever possible. This is similar to the *DD-on-All Qubits* configuration that we study as one of our baselines. We show that ADAPT is more effective than DD-on-All. DD on all qubits is also used in the study of quantum error correction codes (more specifically repetition codes) experiments on Google Sycamore device [3].

Strikis et al. [43] proposed an error mitigation strategy that inserts an extra gate before and after each operation to reduce both active and idle errors. They propose a learning scheme to identify the type of extra gates for error mitigation. Similarly, Zlokapa et al. [53] propose to train a deep neural network to learn the noise characteristics of a 5-qubit machine and use this network to

identify the best DD pulses. ADAPT is orthogonal to these existing approaches in that it tries to identify the subset of qubits that should use DD at runtime depending on the program and device characteristics. ADAPT can use the best DD sequence for that subset of qubits. While we use decoy circuits to find the best DD sequence in ADAPT, decoy circuits have been used in other scenarios as well, such as verifying cryptographic protocols [14].

8 CONCLUSION

The quality and size of near-term quantum computers is improving. However, the device error-rates are still quite high and limit the fidelity of applications executed on them. In addition to facing errors while performing gate or measurement operations, qubits can also accumulate errors while remaining idle. Such idling errors present significant challenges in executing large programs. In this paper, we focus on mitigating idling errors for NISQ applications.

Prior works have used Dynamical Decoupling (DD) to reduce idling errors by applying a sequence of DD gates when the qubit is idle. While DD has been shown to be effective at a small scale, its applicability at the application level is not yet fully studied. We show that applying DD to all the qubits in a program is sub-optimal and may even degrade the application fidelity in some specific cases because DD is implemented by introducing additional quantum gates. If the collective error-rate of these additional operations surpasses the idling error-rate, DD can adversely impact the overall fidelity at the application-level. Thus, to reduce the impact of idling errors at the application level, dynamical decoupling must be applied judiciously. We propose a software framework Adaptive Dynamical Decoupling (ADAPT) to identify the subset of qubits that provides the highest reliability with DD. ADAPT uses decoy circuits and a localized search algorithm to perform a trial-and-error search to identify the best subset of qubits to apply DD. We evaluate ADAPT on three quantum computers from IBM using two types of DD protocols and show that ADAPT improves fidelity by 1.86x compared to not using DD on average and by up-to 5.73x. Compared to DD on all qubits, ADAPT improves the fidelity of applications by 1.2x.

ACKNOWLEDGMENTS

We thank Cody Jones for helpful discussions and feedback. Poulami Das was funded by the Microsoft Research PhD Fellowship. We also thank Sanjay Kariyappa and Keval Kamdar for editorial suggestions. This research used resources of the Oak Ridge Leadership Computing Facility at the Oak Ridge National Laboratory, which is supported by the Office of Science of the U.S. Department of Energy under Contract No. DE-AC05-00OR22725.

REFERENCES

- Scott Aaronson and Daniel Gottesman. 2004. Improved simulation of stabilizer circuits. *Physical Review A* 70, 5 (Nov 2004). https://doi.org/10.1103/physreva.70. 052328
- [2] Mustafa Ahmed Ali Ahmed, Gonzalo A Alvarez, and Dieter Suter. 2013. Robustness of dynamical decoupling sequences. *Physical Review A* 87, 4 (2013), 042300
- [3] Google Quantum AI. 2021. Exponential suppression of bit or phase errors with cyclic error correction. *Nature* 595, 7867 (2021), 383.
- [4] Frank Arute, Kunal Arya, Ryan Babbush, Dave Bacon, Joseph C Bardin, Rami Barends, Rupak Biswas, Sergio Boixo, Fernando GSL Brandao, David A Buell, et al. 2019. Quantum supremacy using a programmable superconducting processor. Nature 574, 7779 (2019), 505–510.

- [5] Sergey Bravyi, Dan Browne, Padraic Calpin, Earl Campbell, David Gosset, and Mark Howard. 2019. Simulation of quantum circuits by low-rank stabilizer decompositions. Quantum 3 (2019), 181.
- [6] Jonas Bylander, Simon Gustavsson, Fei Yan, Fumiki Yoshihara, Khalil Harrabi, George Fitch, David G Cory, Yasunobu Nakamura, Jaw-Shen Tsai, and William D Oliver. 2011. Noise spectroscopy through dynamical decoupling with a superconducting flux qubit. Nature Physics 7, 7 (2011), 565–570.
- [7] Zijun Chen, Kevin J Satzinger, Juan Atalaya, Alexander N Korotkov, Andrew Dunsworth, Daniel Sank, Chris Quintana, Matt McEwen, Rami Barends, Paul V Klimov, et al. 2021. Exponential suppression of bit or phase flip errors with repetitive error correction. arXiv preprint arXiv:2102.06132 (2021).
- [8] Frederic T Chong, Diana Franklin, and Margaret Martonosi. 2017. Programming languages and compiler design for realistic quantum hardware. *Nature* 549, 7671 (2017), 180.
- [9] International Business Machines Corporation. 2017. Quantum Software Development Kit for writing quantum computing experiments, programs, and applications. https://github.com/QISKit/. [Online; accessed 28-AUGUST-2020].
- [10] Gavin E Crooks. 2018. Performance of the quantum approximate optimization algorithm on the maximum cut problem. arXiv preprint arXiv:1811.08419 (2018).
- [11] Poulami Das, Swamit S Tannu, Prashant J Nair, and Moinuddin Qureshi. 2019. A Case for Multi-Programming Quantum Computers. In Proceedings of the 52nd Annual IEEE/ACM International Symposium on Microarchitecture. ACM, 291–303.
- [12] Prashant S Emani, Jonathan Warrell, Alan Anticevic, Stefan Bekiranov, Michael Gandal, Michael J McConnell, Guillermo Sapiro, Alán Aspuru-Guzik, Justin Baker, Matteo Bastiani, et al. 2019. Quantum Computing at the Frontiers of Biological Sciences. arXiv preprint arXiv:1911.07127 (2019).
- [13] Edward Farhi, Jeffrey Goldstone, and Sam Gutmann. 2014. A quantum approximate optimization algorithm. arXiv preprint arXiv:1411.4028 (2014).
- [14] Samuele Ferracin, Theodoros Kapourniotis, and Animesh Datta. 2019. Accrediting outputs of noisy intermediate-scale quantum computing devices. New Journal of Physics 21, 11 (2019), 113038.
- [15] Will Finigan, Michael Cubeddu, Thomas Lively, Johannes Flick, and Prineha Narang. 2018. Qubit Allocation for Noisy Intermediate-Scale Quantum Computers. arXiv preprint arXiv:1810.08291 (2018).
- [16] Gian Giacomo Guerreschi and Jongsoo Park. 2018. Two-step approach to scheduling quantum circuits. Quantum Science and Technology (2018).
- [17] Robin Harper and Steven Flammia. 2018. Fault tolerance in the IBM Q Experience. arXiv preprint arXiv:1806.02359 (2018).
- [18] Petar Jurcevic, Ali Javadi-Abhari, Lev S Bishop, Isaac Lauer, Daniela F Bo-gorin, Markus Brink, Lauren Capelluto, Oktay Günlük, Toshinaro Itoko, Naoki Kanazawa, et al. 2020. Demonstration of quantum volume 64 on a superconducting quantum computing system. arXiv preprint arXiv:2008.08571 (2020).
- [19] Kaveh Khodjasteh and DA Lidar. 2005. Fault-tolerant quantum dynamical decoupling. Physical review letters 95, 18 (2005), 180501.
- [20] Kaveh Khodjasteh and Daniel A Lidar. 2007. Performance of deterministic dynamical decoupling schemes: Concatenated and periodic pulse sequences. *Physical Review A* 75, 6 (2007), 062310.
- [21] Emanuel Knill, D Leibfried, R Reichle, J Britton, RB Blakestad, JD Jost, C Langer, R Ozeri, Signe Seidelin, and David J Wineland. 2008. Randomized benchmarking of quantum gates. *Physical Review A* 77, 1 (2008), 012307.
- [22] Ang Li and Sriram Krishnamoorthy. 2020. Qasmbench: A low-level qasm benchmark suite for nisq evaluation and simulation. preprint arXiv:2005.13018 (2020).
- [23] Gushu Li, Yufei Ding, and Yuan Xie. 2019. Tackling the qubit mapping problem for NISQ-era quantum devices. In ASPLOS. 1001–1014.
- [24] Margaret Martonosi and Martin Roetteler. 2019. Next Steps in Quantum Computing: Computer Science's Role. arXiv preprint arXiv:1903.10541 (2019).
- [25] Jarrod R McClean, Jonathan Romero, Ryan Babbush, and Alán Aspuru-Guzik. 2016. The theory of variational hybrid quantum-classical algorithms. New Journal of Physics 18, 2 (2016), 023023.
- [26] David C McKay, Christopher J Wood, Sarah Sheldon, Jerry M Chow, and Jay M Gambetta. 2017. Efficient Z gates for quantum computing. *Physical Review A* 96, 2 (2017), 022330.
- [27] Prakash Murali, Jonathan M Baker, Ali Javadi Abhari, Frederic T Chong, and Margaret Martonosi. 2019. Noise-Adaptive Compiler Mappings for Noisy Intermediate-Scale Quantum Computers. arXiv preprint arXiv:1901.11054 (2019).
- [28] Prakash Murali, Jonathan M Baker, Ali Javadi-Abhari, Frederic T Chong, and Margaret Martonosi. 2019. Noise-adaptive compiler mappings for noisy intermediate-scale quantum computers. In ASPLOS. 1015–1029.
- [29] Prakash Murali, Norbert Matthias Linke, Margaret Martonosi, Ali Javadi Abhari, Nhung Hong Nguyen, and Cinthia Huerta Alderete. 2019. Full-stack, real-system quantum computer studies: architectural comparisons and design insights. In ISCA. 527–540.
- [30] Prakash Murali, David C McKay, Margaret Martonosi, and Ali Javadi-Abhari. 2020. Software Mitigation of Crosstalk on Noisy Intermediate-Scale Quantum Computers. arXiv preprint arXiv:2001.02826 (2020).
- [31] Shin Nishio, Yulu Pan, Takahiko Satoh, Hideharu Amano, and Rodney Van Meter. 2019. Extracting Success from IBM's 20-Qubit Machines Using Error-Aware Compilation. arXiv preprint arXiv:1903.10963 (2019).

- [32] National Academies of Sciences Engineering and Medicine. 2019. Quantum Computing: Progress and Prospects. The National Academies Press, Washington, DC. https://doi.org/10.17226/25196
- [33] Roman Orus, Samuel Mugel, and Enrique Lizaso. 2019. Quantum computing for finance: overview and prospects. Reviews in Physics (2019), 100028.
- [34] Tirthak Patel, Baolin Li, Rohan Basu Roy, and Devesh Tiwari. 2020. {UREQA}: Leveraging Operation-Aware Error Rates for Effective Quantum Circuit Mapping on NISQ-Era Quantum Computers. In USENIX ATC. 705–711.
- [35] Tirthak Patel and Devesh Tiwari. 2020. DisQ: a novel quantum output state classification method on IBM quantum computers using openpulse. In Proceedings of the 39th International Conference on Computer-Aided Design. 1–9.
- [36] Tirthak Patel and Devesh Tiwari. 2021. Qraft: reverse your Quantum circuit and know the correct program output. In ASPLOS. 443–455.
- [37] Gerardo A Paz-Silva and DA Lidar. 2013. Optimally combining dynamical decoupling and quantum error correction. Scientific reports 3 (2013), 1530.
- [38] Bibek Pokharel, Namit Anand, Benjamin Fortman, and Daniel Lidar. 2018. Demonstration of fidelity improvement using dynamical decoupling with superconducting qubits. arXiv preprint arXiv:1807.08768 (2018).
- [39] John Preskill. 2018. Quantum Computing in the NISQ era and beyond. Quantum 2 (2018), 79.
- [40] John Preskill. 2018. Quantum Computing in the NISQ era and beyond. arXiv preprint arXiv:1801.00862 (2018).
- [41] Marcos Siraichi, Vinicius Fernandes Dos Santos, Sylvain Collange, and Fernando Magno Quintão Pereira. 2018. Qubit Allocation. In CGO 2018-IEEE/ACM International Symposium on Code Generation and Optimization. 1–12.
- [42] Alexandre M Souza, Gonzalo A Alvarez, and Dieter Suter. 2011. Robust dynamical decoupling for quantum computing and quantum memory. *Physical review letters* 106, 24 (2011), 240501.
- [43] Armands Strikis, Dayue Qin, Yanzhu Chen, Simon C. Benjamin, and Ying Li. 2020. Learning-based quantum error mitigation. arXiv preprint arXiv:2005.07601 (2020). arXiv:quant-ph/2005.07601
- [44] Swamit S Tanuu and Moinuddin Qureshi. 2019. Ensemble of Diverse Mappings: Improving Reliability of Quantum Computers by Orchestrating Dissimilar Mistakes. In MICRO. ACM. 253–265.
- [45] Swamit S Tannu and Moinuddin K Qureshi. 2018. A Case for Variability-Aware Policies for NISQ-Era Quantum Computers. arXiv preprint:1805.10224 (2018).
- [46] Swamit S Tannu and Moinuddin K Qureshi. 2019. Mitigating Measurement Errors in Quantum Computers by Exploiting State-Dependent Bias. In MICRO. 279–290.
- [47] Swamit S Tannu and Moinuddin K Qureshi. 2019. Not all qubits are created equal: a case for variability-aware policies for NISQ-era quantum computers. In ASPLOS. 987–999.
- [48] Vinay Tripathi, Huo Chen, Mostafa Khezri, Ka-Wa Yip, EM Levenson-Falk, and Daniel A Lidar. 2021. Suppression of crosstalk in superconducting qubits using dynamical decoupling. arXiv preprint arXiv:2108.04530 (2021).
- [49] Benjamin Villalonga, Dmitry Lyakh, Sergio Boixo, Hartmut Neven, Travis S Humble, Rupak Biswas, Eleanor G Rieffel, Alan Ho, and Salvatore Mandrà. 2019. Establishing the Quantum Supremacy Frontier with a 281 Pflop/s Simulation. arXiv preprint arXiv:1905.00444 (2019).
- [50] Lorenza Viola, Emanuel Knill, and Seth Lloyd. 1999. Dynamical Decoupling of Open Quantum Systems. Phys. Rev. Lett. 82 (Mar 1999), 2417–2421. Issue 12. https://doi.org/10.1103/PhysRevLett.82.2417
- [51] Wikipedia. 2020. Total Variational Distance. https://en.wikipedia.org/wiki/Total_variation_distance_of_probability_measures. [Online; accessed 7-March-2021].
- [52] Robert Wille, Aaron Lye, and Rolf Drechsler. 2014. Optimal SWAP gate insertion for nearest neighbor quantum circuits. In ASPDAC. IEEE, 489–494.
- [53] Alexander Zlokapa and Alexandru Gheorghiu. 2020. A deep learning model for noise prediction on near-term quantum devices. arXiv preprint:2005.10811 (2020).
- [54] Alwin Zulehner, Alexandru Paler, and Robert Wille. 2017. Efficient Mapping of Quantum Circuits to the IBM QX Architectures. arXiv preprint:1712.04722 (2017).